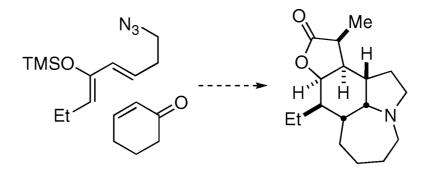


### Article

# Syntheses of the *Stemona* Alkaloids (±)-Stenine, (±)-Neostenine, and (±)-13-Epineostenine Using a Stereodivergent Diels–Alder/Azido-Schmidt Reaction

Kevin J. Frankowski, Jennifer E. Golden, Yibin Zeng, Yao Lei, and Jeffrey Aubé J. Am. Chem. Soc., **2008**, 130 (18), 6018-6024 • DOI: 10.1021/ja800574m • Publication Date (Web): 09 April 2008 Downloaded from http://pubs.acs.org on February 8, 2009



## **More About This Article**

Additional resources and features associated with this article are available within the HTML version:

- Supporting Information
- Links to the 3 articles that cite this article, as of the time of this article download
- Access to high resolution figures
- Links to articles and content related to this article
- Copyright permission to reproduce figures and/or text from this article

View the Full Text HTML





Published on Web 04/09/2008

# Syntheses of the *Stemona* Alkaloids $(\pm)$ -Stenine, $(\pm)$ -Neostenine, and $(\pm)$ -13-Epineostenine Using a Stereodivergent Diels–Alder/Azido-Schmidt Reaction

Kevin J. Frankowski, Jennifer E. Golden, Yibin Zeng, Yao Lei, and Jeffrey Aubé\*

Department of Medicinal Chemistry and Center for Chemical Methodologies and Library Development, University of Kansas, Malott Hall, Room 4070, 1251 Wescoe Hall Drive, Lawrence, Kansas 66045-7582

Received January 29, 2008; E-mail: jaube@ku.edu

**Abstract:** A tandem Diels–Alder/azido-Schmidt reaction sequence provides rapid access to the core skeleton shared by several *Stemona* alkaloids including stenine, neostenine, tuberostemonine, and neotuberostemonine. The discovery and evolution of inter- and intramolecular variations of this process and their applications to total syntheses of ( $\pm$ )-stenine and ( $\pm$ )-neostenine are described. The stereochemical outcome of the reaction depends on both substrate type and reaction conditions, enabling the preparation of both ( $\pm$ )-stenine and ( $\pm$ )-neostenine combination.

Chinese and Japanese traditional medicines have for centuries utilized extracts of stemonaceous plants as remedies for the treatment of respiratory ailments. These extracts and the isolated Stemona alkaloids have been associated with insecticidal, anthelmintic, antitussive, and various neurochemical effects, although mechanisms have rarely been identified.<sup>1</sup> Recently, interest in these alkaloids was further piqued by the demonstration of effective in vivo activity of two skeletally related Stemona alkaloids, neostenine 3 and neotuberostemonine 4, against citric acid induced cough in guinea pig animal models.<sup>2</sup> In addition, the Stemona alkaloid tuberostemonine 2 has demonstrated inhibitory activity on excitatory transmission at the crayfish neuromuscular junction.<sup>3</sup> The Stemona alkaloids have attracted substantial interest from synthetic chemists partly because of these links to biological activity and partly from their challenging structural complexity. Stenine has been the focus of several successful synthetic efforts<sup>4</sup> and has inspired a number

- (2) (a) Chung, H.-S.; Hon, P.-M.; Lin, G.; But, P. P-H.; Dong, H. Planta Med. 2003, 69, 914–920. (b) Leung, P. H. H.; Zhang, L.; Zuo, Z.; Lin, G Planta Med. 2006, 72, 211–216.
- (3) Shinozaki, H.; Ishida, M. Brain Res. 1985, 334, 33-40.
- (4) (a) Chen, C.-Y.; Hart, D. J. Org. Chem. 1990, 55, 6236–6240. (b) Chen, C.-Y.; Hart, D. J. Org. Chem. 1993, 58, 3840–3849. (c) Morimoto, Y.; Iwahashi, M.; Nishida, K.; Hayashi, Y.; Shirahama, H. Angew. Chem. 1996, 108, 968–970. (d) Morimoto, Y.; Iwahashi, M.; Nishida, K.; Hayashi, Y.; Shirahama, H. Angew. Chem., Int. Ed. Engl. 1996, 35, 904–906. (e) Morimoto, Y.; Iwahashi, M.; Kinoshita, T.; Nishida, K. Chem. –Eur. J. 2001, 7, 4107–4116. (f) Wipf, P.; Kim, Y.; Goldstein, D. M. J. Am. Chem. Soc. 1995, 117, 11106–11112. (g) Ginn, J. D.; Padwa, A. Org. Lett. 2002, 4, 1515–1517. (h) Padwa, A.; Ginn, J. D. J. Org. Chem. 2005, 70, 5197–5206.

of synthetic approaches.<sup>5</sup> In addition, tuberostemonine **2** was synthesized by Wipf.<sup>6</sup> However the stenine isomer, neostenine **3**, had not yet been prepared via total synthesis at the outset of this project<sup>7</sup>(Figure 1).

A noteworthy challenge in any stenine synthesis is the construction of the B ring, which is fused to three additional rings. In addition, each of its carbon atoms is a stereogenic center. This issue was addressed using an intramolecular Diels-Alder cyclization in three out of the four first-published syntheses of this target (Scheme 1; the stenine numbering system used throughout is that presented in a recent review<sup>1f</sup>). The first synthesis of stenine by Hart in 1990 not only set the precedent for utilizing a Diels-Alder approach to this target but also established an iodolactonization/Keck allylation sequence as a solution to the problem of stereoselective ethyl group installation.<sup>4a,b</sup> Morimoto utilized a chiral oxazoline-based intramolecular Diels-Alder cyclization of 5 to synthesize the naturally occurring enantiomer of stenine.<sup>4c-e</sup> Padwa applied an impressive Diels-Alder/ring opening/1,2-methylthioshift cascade to append the B and D rings onto an existing seven-membered C ring in a single operation.4g,h Of all the completed syntheses to date, only the route used by Wipf does not employ a Diels-Alder approach for the construction of the cyclohexane ring.<sup>4f</sup> These workers utilized the selective reduction of a  $\pi$ -allyl palladium complex

 <sup>(</sup>a) For reviews, see: Götz, M.; Edwards, O. E. In *The Alkaloids*; Manske, R. H. F., Ed.; Academic Press: New York, 1967; Vol 9, pp 545–551. (b) Götz, M.; Strunz, G. M. In *Alkaloids*; Wiesner, K., Ed.; Butterworth: London, 1973; Vol. 9, pp 143–160. (c) Lin, W.-H.; Ye, Y.; Xu, R.-S. *J. Nat. Prod.* **1992**, *55*, 571–576. (d) Xu, R.-S. *Stud. Nat. Prod. Chem.* **2000**, *21*, 729–772. (e) Pilli, R. A.; Ferreira de Oliveira, M. d. C *Nat. Prod. Rep.* **2000**, *17*, 117–127. (f) Greger, H. *Planta Med.* **2006**, *72*, 99–113. (g) Xu, Y.-T.; Hon, P.-M.; Jiang, R.-W.; Cheng, L.; Li, S.-H.; Chan, Y.-P.; Xu, H.-X.; Shaw, P.-C.; But, P. P.-H. *J. Ethnopharmacol.* **2006**, *108*, 46–53.

<sup>(5) (</sup>a) Morimoto, Y.; Nishida, K.; Hayashi, Y.; Shirahama, H. *Tetrahedron Lett.* **1993**, *34*, 5773–5776. (b) Morimoto, Y.; Iwahashi, M. *Synlett* **1995**, 1221–1222. (c) Goldstein, D. M.; Wipf, P. *Tetrahedron Lett.* **1996**, *37*, 739–42. (d) Jung, S. H.; Lee, J. E.; Joo, H. J.; Kim, S. H.; Koh, H. Y. *Bull. Korean Chem. Soc.* **2000**, *21*, 159–160. (e) Booker-Milburn, K. I.; Hirst, P.; Charmant, J. P. H.; Taylor, L. H. J. *Angew. Chem., Int. Ed.* **2003**, *42*, 1642–1644. (f) Zhu, L.; Lauchli, R.; Loo, M.; Shea, K. J. Org. Lett. **2007**, *9*, 2269–2271.

<sup>(6) (</sup>a) Wipf, P.; Spencer, S. R.; Takahashi, H J. Am. Chem. Soc. 2002, 124, 14848–14849. (b) Wipf, P.; Spencer, S. R. J. Am. Chem. Soc. 2005, 127, 225–235.

<sup>(7)</sup> Professor Kevin Booker-Milburn and coworkers have recently completed an independent synthesis of neostenine (personal communication).

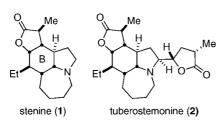
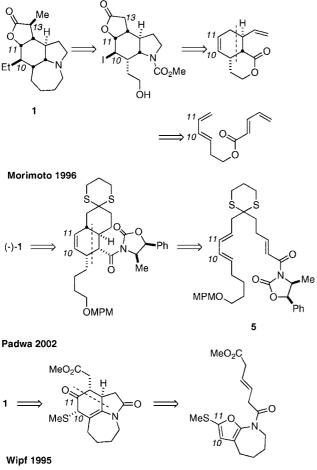
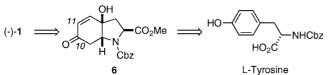


Figure 1. Selected Stemona alkaloids

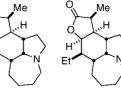
Hart 1990





of the indolone 6, which was readily synthesized from L-tyrosine and converted into the natural enantiomer of stenine in 22 steps.

Our own interest in Stemona alkaloid synthesis arose from the recognition that the seven-membered C ring could arise from an intramolecular Schmidt reaction<sup>8</sup> of an azide such as 8(Scheme 2). This step would also form the D ring of stenine while opening the door to constructing 8 via an intramolecular





neostenine (3)

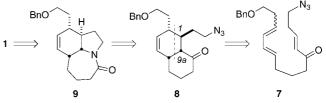
н

F

neotuberostemonine (4)

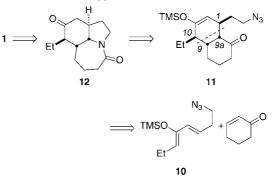
#### Scheme 2

**First Generation Approach** 



Me

Second Generation Approach



Diels-Alder reaction similar to Hart's synthesis (and sharing the same basic disconnection with Morimoto's route). In this full account, we describe the pursuit of this strategy, which led to the discovery that both the Diels-Alder and the Schmidt reaction steps could be accomplished in a single chemical operation. This not only streamlined the stenine synthesis but also led to the development of a general synthetic methodology based on this tandem reaction.<sup>9</sup> Furthermore, we describe how the reconsideration of possible Diels-Alder routes to cis-1decalones permitted a second generation, extremely efficient approach to stenine and ultimately to the total synthesis of the antitussive agent neostenine.

#### **Results and Discussion**

First Generation Approach: A Formal Synthesis of Stenine. In its original formulation, the total synthesis of stenine was built around the idea of carrying out an intramolecular Diels-Alder reaction on a substrate like 7 (Scheme 2). Although we considered the possibility that this step could be combined with its subsequent intramolecular Schmidt reaction, as both reactions entailed the use of Lewis acid promotion, there was at the time no experimental evidence that such a step would be possible. A key element of this plan was that the intramolecular Diels-Alder reaction would occur via an endo transition state, an outcome for which precedence existed.<sup>10</sup>

<sup>(8) (</sup>a) Aubé, J.; Milligan, G. L. J. Am. Chem. Soc. 1991, 113, 8965-8966. (b) Aubé, J.; Milligan, G. L.; Mossman, C. J. J. Org. Chem. 1992, 57, 1635-1637. (c) Milligan, G. L.; Mossman, C. J.; Aubé, J. J. Am. Chem. Soc. 1995, 117, 10449-10459. (d) Desai, P.; Schildknegt, K.; Agrios, K. A.; Mossman, C. J.; Milligan, G. L.; Aubé, J. J. Am. Chem. Soc. 2000, 122, 7226-7232.

<sup>(9)</sup> Zeng, Y.; Reddy, S.; Hirt, E.; Aubé, J. Org. Lett. 2004, 6, 4993-4995

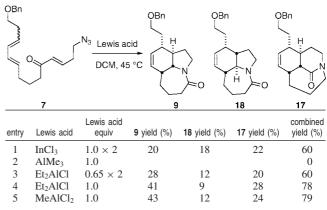
<sup>(10) (</sup>a) Gras, J.-L.; Bertrand, M. Tetrahedron Lett. 1979, 4549-4552. (b) Coe, J. W.; Roush, W. R. J. Org. Chem. 1989, 54, 915-930.

1. NaH. N=N Ph-N 1. NaH, BnBr BnC ŚН 2. m-CPBA, 2. CBr<sub>4</sub>, PPh<sub>3</sub> NaHCO<sub>3</sub> ÓН Ò⊦ Β̈́r ÓBn 91% 92% N N =N 13 1. NaH, TBSCI 2. (COCI)2, DMSO, NEt3 H 3. Ph<sub>3</sub>PCHCO<sub>2</sub>Et HO OH LHMDS, 13 OTBS 4. DIBAL-H 90% 5. (COCI)2, DMSO, NEt3 14 94% overall OBr 1. PPTS, EtOH BnO 2. (COCI)2, DMSO, NEt3 3. [(MeO)<sub>2</sub>P(O)CH<sub>2</sub>]Li OTBS 4. TPAP, NMO OMe 65% overall ÓМе 15 (85:15 E:Z) 16 OBn Ba(OH)2•8H2O .CHO N<sub>2</sub> 85% 7

The requisite azido triene 7 was constructed using standard means. The building blocks 13 and 14 were prepared from 1,3propanediol and 1,5-pentanediol, accordingly (Scheme 3). A modified Julia coupling<sup>11</sup> between sulfone **13** and aldehyde **14** afforded 15 as an inseparable 85:15 mixture of isomers at the new double bond. Although it was not possible to completely remove the undesired *cis* isomer at any step prior to the Diels-Alder, we expected the E, Z diene to be less reactive in the downstream cycloaddition reaction. Removal of the silyl protecting group of 15, followed by Swern oxidation, gave an aldehyde that was treated with the lithium anion of dimethyl methylphosphonate. This provided a  $\beta$ -hydroxyphosphonate that was subsequently oxidized with TPAP/NMO to give the  $\beta$ -oxophosphonate **16**. This sequence gave better overall yields than an alternative path that entailed initial conversion to the corresponding carboxylic ester followed by lithiomethyl dimethylphosphonate addition. The resulting  $\beta$ -oxophosphonate **16** was subjected to a Horner-Wadsworth-Emmons reaction<sup>12</sup> with 3-azidopropanal<sup>13</sup> to afford the triene 7 in 85% yield.

Our earliest attempts to carry out a combined Diels–Alder/ Schmidt reaction resulted only in the isolation of a single product in modest yields (16–38%). Specifically, treatment of **7** with 1.5 equiv of Et<sub>2</sub>AlCl led to gas evolution upon heating the reaction to *ca.* 45 °C. The first product isolated from this reaction had an absorption in the IR spectrum at 1680 cm<sup>-1</sup> and a <sup>13</sup>C NMR signal at 188 ppm, with no trace of the diagnostic azide

 $\ensuremath{\textit{Table 1.}}$  Selected Optimization Trials for the Tandem Diels-Alder/ Azido-Schmidt Reaction



IR absorption near 2100 cm<sup>-1</sup>. These data permitted the assignment of this material as a bridged lactam product (compound 17, Table 1).<sup>14</sup> Upon closer examination, the desired fused amide 9 and a stereoisomer 18 were also found; both of these lactams were considerably more polar than 17 and required more polar chromatography conditions for isolation. Following a series of optimization experiments, we settled on the treatment of 7 with 1 equiv of MeAlCl<sub>2</sub> in refluxing dichloromethane, which afforded the tricyclic lactam 9 in 43% yield and its bridged and fused isomers 17 and 18 in a combined yield of 36% yield (Table 1). Assuming that only the major component of the 85: 15 mixture of 11,12-olefin geometry isomers of 7 reacts, this yield corresponds to an overall conversion of the reactive trans-trans triene isomer to lactam 9 in 51% yield. Only poor yields of the desired lactam were obtained using other nonaluminum-based Lewis acids.

The outcomes of the tandem Diels–Alder/Schmidt reaction for triene substrate **7** arise as shown in Scheme 4. Both the desired lactam product **9** and the bridged lactam **17** are obtained from the same Diels–Alder intermediate formed via an *endo* transition state.<sup>10</sup> Following azide addition to carbonyl and assuming antiperiplanar  $C \rightarrow N$  bond migration,<sup>15</sup> an intermediate containing an equatorial N<sub>2</sub><sup>+</sup> group would afford lactam **9**, whereas an axially oriented leaving group would give the bridged compound **17**. Lactam **18** results from an *exo* transition state in the Diels–Alder cyclization, followed by the D-ringforming/C-ring-expansion process. Interestingly, no bridged adduct is formed from the exo Diels–Alder product because the azidohydrin intermediate bearing an axial N<sub>2</sub><sup>+</sup> group is antiperiplanar to a hydroxyl group instead of a migratable carbon.

We briefly attempted to improve the overall conversion of triene to lactam by deliberately carrying out the Diels–Alder and the Schmidt reactions separately (Scheme 5). The former step could be nicely optimized, but deprotection of the hydroxy group with PPTS led to partial epimerization of the *cis*-decalone **20** to the undesired trans isomer. This was not an issue at all in the combined reaction, suggesting another advantage in using the domino procedure. While this work was in progress, Jung and co-workers reported the successful synthesis of an advanced intermediate of stenine using a similar Diels–Alder reaction to

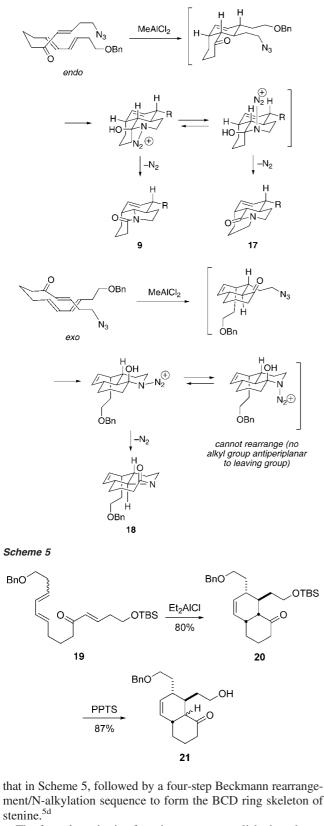
 <sup>(11) (</sup>a) Blakemore, P. R.; Cole, W. J.; Kocienski, P. J.; Morley, A. Synlett 1998, 26–28. (b) Kocienski, P. J.; Bell, P. R.; Blakemore, P. R. Synlett 2000, 365–366.

<sup>(12)</sup> Paterson, I.; Yeung, K. S.; Smaill, J. B. Synlett 1993, 774-776.

<sup>(13) (</sup>a) Boyer, J. H. J. Am. Chem. Soc. 1951, 73, 5248–5252. (b) Ma, Y. Heteroatom. Chem. 2002, 13, 307–309.

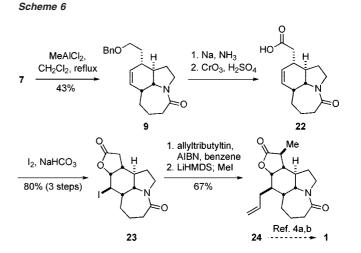
<sup>(14)</sup> For a review of bridged amides, see: Greenberg, A. In *Structure and Reactivity*; Liebman, J. F., Greenberg, A., Eds.; VCH: New York, 1988; pp 139–178.

<sup>(15)</sup> Kishi, Y.; Goodman, R. M. J. Am. Chem. Soc. 1998, 120, 9392-9393.



The formal synthesis of stenine was accomplished as shown in Scheme 6. Removal of the benzyl ether from 9, oxidation of the resulting hydroxy group, and iodolactonization gave butyrolactone 23 in 80% yield from 9. Keck allylation<sup>16</sup> followed by

(16) Yates, J. B.; Keck, G. E J. Am. Chem. Soc. 1982, 104, 5829-5830.



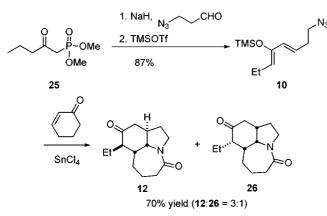
methylation of the lactone proceeded stereoselectively to provide the Hart intermediate 24 in 67% yield over two steps. Cleanly carrying out the methylation of the lactone required a little work. Initial attempts using up to 2 equiv of LDA to deprotonate the lactone resulted in mainly unreacted starting material. The ability of LHMDS to deprotonate lactones is documented,<sup>17</sup> however allowing this enolate to react with 10 equiv of MeI for 1.5-2.0 h at -78 °C afforded predominantly the dimethylated derivative. Finally it was determined that treatment of the lactone 23 with 1.8 equiv of LHMDS at -78 °C, followed by the addition of 10 equiv of MeI at the same temperature for 40 min, afforded exclusively the monomethylated product 24 in 72% yield for the alkylation step and completed the formal synthesis of stenine.<sup>18</sup> In Hart's synthesis of stenine,<sup>4a,b</sup> 24 was carried on to the stenine 1 in four steps and 63% yield. Overall, this first generation formal synthesis, including the final four steps as reported by Hart,<sup>4a,b</sup> would require 21 steps from commercially available material and afford stenine in 7.2% overall yield. This would constitute the highest overall yield for known syntheses at the time (range 0.9-3.0%), but the route was longer than the shortest known route at the time (Padwa's; 16 steps<sup>4g,h</sup>).

Second-Generation Synthesis of  $(\pm)$ -Stenine. Having completed this synthetic effort, our attention turned to the further development of the tandem Diels-Alder/intramolecular Schmidt reaction. In particular, we learned that the sequence could nicely accommodate intermolecular Diels-Alder reactions.<sup>9</sup> Also, the 2003 report that neostenine exhibited strong antitussive activity in a guinea pig model<sup>2a</sup> provided strong motivation to revisit the problem of Stemona alkaloid synthesis in general, with an eye toward practical routes that would be amenable to analogue synthesis. The possibility of using an intermolecular Diels-Alder/intramolecular Schmidt sequence was especially attractive because it would require many fewer steps in starting material preparation than our first-generation route. We accordingly contemplated a Diels-Alder disconnection between C-9/C-10 and C-9a/C-1, which retrosynthetically leads to cyclohex-2-en-1-one and silvloxydiene 10 as starting materials (Scheme 2). This route would additionally allow early incorporation of the ethyl side chain, obviating the need for a multistep removal of the terminal ethylene from an allylated precursor (i.e.,  $24 \rightarrow 1$ , Scheme 6).

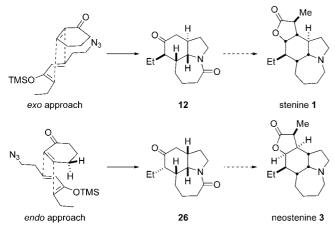
These tenets were rapidly verified, and an interesting stereochemical situation was revealed through the experiments shown

(18) Golden, J. E.; Aubé, J. Angew. Chem., Int. Ed. 2002, 41, 4316-4318.

<sup>(17)</sup> Rathke, M. W. J. Am. Chem. Soc. 1970, 92, 3222-3223.



Scheme 8

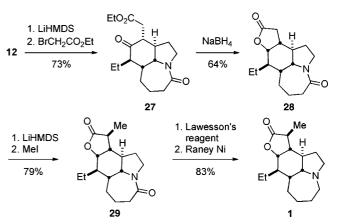


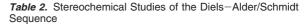
in Scheme 7. Thus, the known<sup>19</sup> Horner–Wadsworth–Emmons reagent **25** was prepared in 99% yield from commercially available dimethyl methylphosphonate and butyryl chloride. Olefination of 3-azidopropanal<sup>13b</sup> (available in a single step from acrolein and HN<sub>3</sub>) afforded an enone that was readily converted to the corresponding trimethylsilyloxy diene **10**. Treatment of cyclohexenone with SnCl<sub>4</sub> and diene **10** afforded a *ca*. 3:1 ratio of Diels–Alder/Schmidt adducts **12** and **26**, with the former compound, arising from an *exo*-selective Diels–Alder step, predominating.

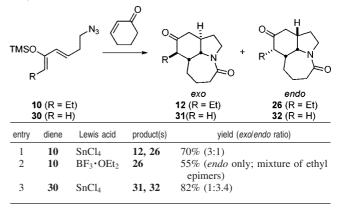
This quick success was gratifying as it permitted the preparation of a key intermediate containing three rings and four stereocenters in the targeted compound in only four steps from very simple starting materials. However, the stereochemical outcome of this sequence determines which ultimate target can be obtained using it, as shown in Scheme 8. Thus, the *exo* approach observed here maps the four centers obtained in compound **12** nicely onto stenine, whereas the alternative *endo* reaction would find utility in the synthesis of the isomeric neostenine **3**, pending a successful epimerization of the ethyl group along the way. Predominant *exo* selectivity in Diels–Alder reactions of cyclic dienophiles has been previously noted by Corey and co-workers<sup>20</sup> and is here likely due to significant steric interactions between one of the  $\gamma$  protons of the cyclohexenone with the incoming nucleophilic silyl enol ether.

(20) Ge, M.; Stoltz, B. M.; Corey, E. J. Org. Lett. 2000, 2, 1927-1929.

Scheme 9





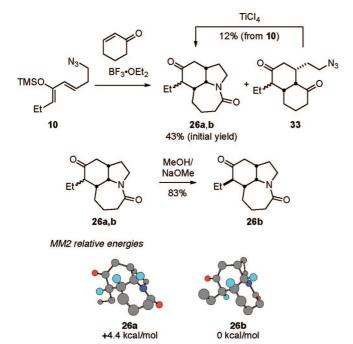


The completion of the synthesis is shown in Scheme 9. All of the additional stereocenters were generated by highly selective substrate-directed reactions: axially directed alkylation and reduction reactions on purified **12** afforded compounds **27** and **28**, respectively. An X-ray crystal structure of lactone **28** verified the stereostructure shown (see Supporting Information). The installation of the final methyl group and removal of the lactam carbonyl were carried out as previously established. Thus, alkylation of the lactone **28** proceeded smoothly to give the known oxostenine **29**; reduction via the thiolactam as reported by others afforded stenine **1**.<sup>4a,b,f-h,6</sup> The spectrum of the natural product thus prepared fully matched those of the literature values. Overall, the total synthesis was accomplished in nine steps from commercially available reagents and 14% overall yield.<sup>21</sup>

Stereochemical Divergence of the Diels–Alder/Schmidt Reaction: Syntheses of Neostenine and 13-Epineostenine. The analysis in Scheme 8 indicated that modification of the stereochemical outcome of the Diels–Alder/Schmidt reaction from *exo* to *endo* selectivity could lead to a viable neostenine intermediate. Accordingly, we investigated the effect of changing the diene structure and Lewis acid on the stereochemistry of the key step (Table 2). As used above, SnCl<sub>4</sub> gave the best overall result, yielding the Diels–Alder/Schmidt product in a 70% yield as a 3:1 mixture of *exo* and *endo* isomers. The predominant *endo* stereochemistry could be obtained in two ways. First, the use of a less strongly coordinating Lewis acid such as BF<sub>3</sub>•OEt<sub>2</sub> gave exclusively the *endo* Diels–Alder product in modest yield,

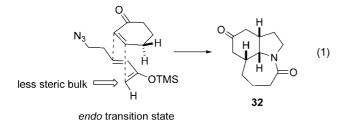
<sup>(19)</sup> Khatri, N. A.; Schmitthenner, H. F.; Shringarpure, J.; Weinreb, S. M. J. Am. Chem. Soc. 1981, 103, 6387–6393.

<sup>(21)</sup> Zeng, Y.; Aubé, J. J. Am. Chem. Soc. 2005, 127, 15712-15713.

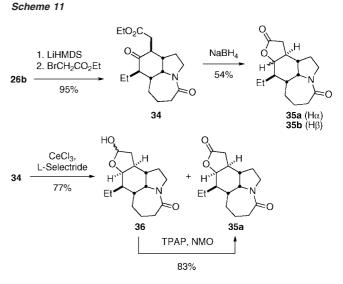


albeit as a mixture of isomers at the ethyl group (resulting from partial epimerization). Alternatively, the silyloxy diene 30, lacking the ethyl side chain, also afforded predominantly the *endo* lactam 32.

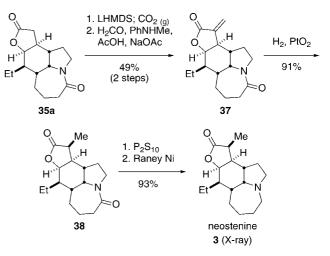
It is likely that the removal of the ethyl group from the diene affords predominantly the *endo* product due to the easing of steric interactions between the diene and the cyclohexenone (eq 1). A dependence of stereochemistry on diene substitution was previously registered by Corey and co-workers, who analyzed it in the context of changes in diene size and conformation.<sup>20</sup> The reason for the switch in stereochemistry due to the use of BF<sub>3</sub>•OEt<sub>2</sub> is less clear, although it could be due to a lengthening of the bond forming between the  $\beta$  carbon of the enone and the silyl enol ether in the transition state leading to **26**.



The *endo*-selective tandem Diels–Alder/Schmidt reaction was scaled up as shown in Scheme 10. Addition of 1.5 equiv of silyloxy diene **10** to a mixture of cyclohex-2-en-1-one and 1 equiv BF<sub>3</sub>•OEt<sub>2</sub> at -78 °C, followed by the further addition of 1.5 equiv of BF<sub>3</sub>•OEt<sub>2</sub> after warming to *ca.* -30 °C provided the tricyclic lactams **26a,b** as a mixture of ethyl epimers in 43% yield, the major component being the expected isomer **26a** (Scheme 7,  $\alpha$  ethyl isomer). Under these conditions, we also isolated an azide-containing mixture to which we assigned structure **33** as the major component, based mainly on the <sup>13</sup>C NMR spectrum of the mixture (diagnostic ketone peaks at 212.1 and 213.0 ppm). Treatment of a CH<sub>2</sub>Cl<sub>2</sub> solution of this mixture with TiCl<sub>4</sub> afforded an additional quantity (12% yield based on **10**) of the tricyclic lactams **26a,b**. Attempts to improve the one-pot yield of **26a,b** through longer reaction times, heating of the



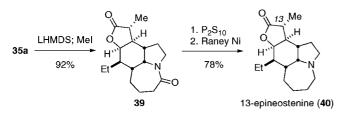
Scheme 12



reaction to reflux, or the addition of 1 equiv of TiCl<sub>4</sub> to the reaction mixture after stirring at room temperature all gave lower isolated yields of **26a,b**. MM2 calculations suggested that **26a**, containing a pseudoaxial ethyl group, would be 4.4 kcal/mol higher in energy relative to the desired, equatorial isomer **26b**. Thus, the keto lactam mixture readily converged onto **26b** upon base treatment.

Ketone **26b** was regio- and stereospecifically alkylated with ethyl bromoacetate to give ketoester **34** (Scheme 11). Initial attempts to reduce **34** with NaBH<sub>4</sub> gave an inseparable mixture of lactone products in 54% yield (**35a** and **35b**, ratios not rigorously determined). A screen of reducing reagents revealed that the combination of CeCl<sub>3</sub> and L-Selectride gave a complex mixture of products that contained a pair of chemical shifts in the <sup>13</sup>C NMR spectrum at 97.7 and 98.4 ppm. Based on these downfield signals we proposed that the mixture contained the diastereomeric lactols **36** shown in Scheme 11. This was confirmed by TPAP oxidation of the mixture, which led smoothly to a single lactone **35a**.

Neostenine was prepared by the methylenation/hydrogenation sequence shown in Scheme 12. Greene and co-workers have developed a two-step sequence for the methylenation of esters and lactones involving initial formation of an  $\alpha$ -carboxylic acid followed by condensation with formaldehyde and subsequent decarboxylation.<sup>22</sup> We found that this sequence gave better



overall yields to the more common Eschenmosher salt alkylation method.<sup>23</sup> The  $\alpha$ -carboxylic acid intermediate was not purified but used directly in the condensation/decarboxylation sequence to provide methylene lactone 37 in 49% isolated yield. Hydrogenation over Adams catalyst in methanol/acetic acid (1:1 mixture) gave a single methylated lactone 38 in 91% yield, while hydrogenation over palladium on carbon produced a mixture containing traces of the epimeric methyl isomer (compound 39; see Scheme 13). Selective thioamide formation was achieved using a  $P_2S_{10}$  method developed by Curphy,<sup>24</sup> which gave a more easily purified reaction mixture than Lawesson's reagent. Reduction of the thioamide with Raney nickel proceeded smoothly to give racemic neostenine 3 in 93% yield. Spectral comparison of the synthetic material to reported values confirmed its identity.25 X-ray crystallography of our synthetic material unambiguously showed it to be identical to the reported structure of the natural product. Overall, the total synthesis was accomplished in 13 steps from commercially available reagents and 10% overall yield.

Since one goal of our global program is the preparation of stenine analogues for biological screening, lactone **35a** was converted to the methyl epimer of neostenine via the three-step sequence shown in Scheme 13. Alkylation with LiHMDS and methyl iodide provided the single methyl lactone **39** in 89% yield. As expected, this alkylation provided the C-13 epimer of neostenine due to approach of the alkylating agent from the convex face formed by the *cis*-fused AB ring junction. Compound **39** was converted to 13-epineostenine **40** analogous to the method used above<sup>24</sup> for the reduction of the lactam carbonyl to a tertiary amine. The high-resolution mass spectrum

of **40** and its <sup>1</sup>H and <sup>13</sup>C NMR spectra were consistent with a stereoisomer of the natural product, which we have assigned as the previously unknown 13-epineostenine.

#### Conclusion

The productive relationship between synthetic methodology development and the total synthesis of natural products has been much discussed and is well illustrated in the work described in this paper. The first-generation total synthesis of stenine demonstrated the first combination of an intramolecular Diels–Alder reaction and an intramolecular Schmidt reaction. This discovery spurred on additional development of this useful synthetic method, described elsewhere,<sup>9</sup> which in turn led us to unusually efficient syntheses of two natural products (stenine and neostenine) and one novel analogue (13-epineostenine). Although not discussed here at all, even an unanticipated side product of the main reaction, bridged bicyclic lactam **17**, led to a separate research project directed toward the understanding of the unusual chemical properties of this previously unknown class of "twisted amides".<sup>26</sup>

These projects required the optimization of different stereochemical outcomes of the intermolecular Diels–Alder/intramolecular Schmidt domino reaction, a very useful aspect of the sequence that we are currently using in a broader program to discover fully synthetic analogues of these alkaloids. In addition, the brevity of these routes have provided sufficient quantities of stenine congeners that will be used to investigate the as yet unknown mode of action of the observed antitussive activity of some of these alkaloids. This work will be published in due course.

Acknowledgment. We acknowledge Professor Ge Lin for generously providing detailed NMR spectra of neostenine for comparison. We thank the National Institute of General Medical Sciences (GM-49093 and PO50-GM069663) for financial support, Benjamin Neuenswander for HPLC-MS, David Vander Velde and Sarah Neuenswander for NMR assistance, and Douglas Powell and Victor Day for X-ray crystallography. J.E.G. gratefully acknowledges the Madison A. and Lila Self Fellowship Program for its support.

**Supporting Information Available:** Experimental details and characterization data for all new compounds, including X-ray structures (CIF files) of **3** and **28**. This material is available free of charge via the Internet at http://pubs.acs.org.

#### JA800574M

<sup>(22)</sup> Murta, M. M.; de Azevedo, M, B. M.; Greene, A. E. Synth. Commun. 1993, 23, 495–503.

<sup>(23) (</sup>a) For reviews on the synthesis of α-methylene lactones, see: Grieco,
P. A. Synthesis 1975, 67–82. (b) Hoffman, H. M. R.; Rabe, J. Angew.
Chem., Int. Ed. Engl. 1985, 24, 94–110. (c) Petragnani, N.; Ferraz,
H. M. C.; Silva, G. V. J. Synthesis 1986, 157–183.

<sup>(24)</sup> Curphey, T. J. J. Org. Chem. 2002, 67, 6461-6473.

<sup>(25)</sup> The originally reported spectrum of neostenine contains a typographical error. The <sup>13</sup>C NMR chemical shift originally reported by Lin and coworkers<sup>2a</sup> at 39.79 ppm actually appears at 37.97 ppm. We thank Professor Lin for kindly confirming this and for providing the NMR spectra of naturally occurring neostenine.

<sup>(26)</sup> Lei, Y.; Wrobleski, A. D.; Golden, J. E.; Powell, D. R.; Aubé, J. J. Am. Chem. Soc. 2005, 127, 4552–4553.